

# **LG Neon GT 365 Teardown**

This guide (my first) will detail the teardown of a GT365 of the NEON class LG phones. This is the AT&T model, but should be the same all around.

Written By: Kendall Bartling




### **INTRODUCTION**

This guide (my first) will detail the teardown of a GT365 of the NEON class LG phones. This is the AT&T model, but should be the same all around.




## **Step 1** — Remove the Back Cover






Simply push the button on the top and pry (with hands) the back cover off.

### Step 2 — Remove the Battery



• This is simple. Pull up from the bottom and lift the battery out! (No glue, YAY!)

## Step 3 — Remove SIM card, and also the SD card (if applicable.



No pictures required.