


LG Motion 4G MS770 Volume Buttons Replacement

This guide will show you how to replace faulty volume buttons.

Written By: Daniela Allbright



INTRODUCTION

You will need to use this guide if your volume buttons are not working or are worn down.

TOOLS:

- iFixit Opening Tools (1)
- Phillips #00 Screwdriver (1)

Step 1 — Remove the phone's back cover.



• Use a plastic opening tool to remove the back cover.

Step 2 — Remove the battery.




• Use a plastic opening tool to remove the battery, lifting from the bottom right corner.

Step 3 — Remove screws.




• Use a Phillips #00 Screwdriver to remove all eight 4mm screws.

Step 4



• Use a plastic opening tool to remove the back trim by working around all of the edges.

Step 5



• Remove the volume buttons from the side.

To reassemble your device, follow these instructions in reverse order.