


How to troubleshoot Telstra Elite charging problems

Figuring out whether charger or charger port is broken.


Written By: Rachel South

Step 1 — How to troubleshoot Telstra Elite charging problems




- Try charging device
- If this does not work, try using another charger.

Step 2



Look for bends in charger port.

Step 3



 If neither charger works and the charger is loose in port or there seems to be a bend in the port, the port is most likely the problem.

To reassemble your device, follow these instructions in reverse order.