


Telstra Elite New Power Button Replacement

Written By: Rachel South




• iFixit Opening Tools (1)

Step 1 — **New Power Button**




Take front of phone off with proper tool

Step 2



Place stretchy plastic around hook and set power button in place.

Step 3



- Add front of device back on.
- This may be tricky as the button will try to move. Try keeping button face up so it does not fall out.

To reassemble your device, follow these instructions in reverse order.