


Parabolic Solar Cooker Part Inventory

This guide will allow you to double check that you have all parts need for complete Solar Cooker Assembly.

Written By: Griffin Paul



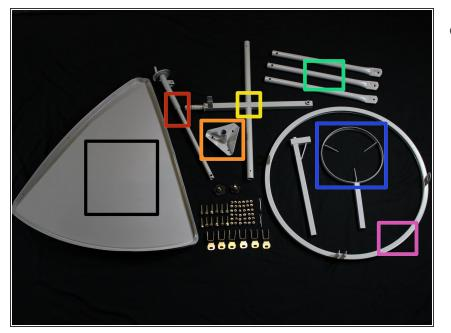
This document was generated on 2020-11-14 04:22:04 AM (MST).

INTRODUCTION

This guide provides an inventory of all the parts required for complete Solar Cooker Assembly. You should verify that all parts are accounted for before proceeding with the assembly guides.


This document was generated on 2020-11-14 04:22:04 AM (MST).

Step 1 — Parabolic Solar Cooker Part Inventory



- An inventory for all parabolic solar cooker parts follows below.
 - 6 Reflective Dish Sections
 - 1 Expansion Pipe
 - 1 Tripod Center Plate
 - 🗕 1 T-Bar
 - 3 Tripod Base Legs
 - 1 Cooker Flat
 - 1 Pipe Ring

Step 2



- The solar cooker part inventory continues below.
 - 1 Cooker Flat Stand
 - 2 Cotter Pins
 - 36 x 10mm Nut/Bolt Pairs
 - 6 Pipe Ring Brackets
 - 12 x 14mm Nut/Bolt Pairs
 - 2 Cooker Assembly Adjustment Star Knobs

Do not begin assembly without certainty that all parts are present.

This document was generated on 2020-11-14 04:22:04 AM (MST).