

# **Bread Teardown**

for this teardown you will need a loaf of bread...

Written By: LucWag1



#### **INTRODUCTION**

for this teardown you will need a loaf of bread which you can get at pretty much any store but be absolutely sure it is not pre sliced because then this guide does not apply




### **TOOLS:**

- bread knife (1)
- Utility Scissors (1)




Butter (1)

### Step 1 — Bread Teardown




• with your utility Scissors carefully open the packaging and take out the loaf

## Step 2




⚠ take your bread knife and slice two pieces of bread off of the loaf

## Step 3



• it is optional but adding butter to the bread will make it taste better

## Step 4



once the bread is torn down it cannot be repaired